

BlackRock, Inc. (BLK) March 29 2024

(BLK) Financial Services

Analysis Research Team:

Papadopoulos Antwnhs
Sapanidis Iordanis
Spanakis Minas



Figure 1: MA 20 crossed up MA 10



Figure 2: Stock Price currently on the Upper Band

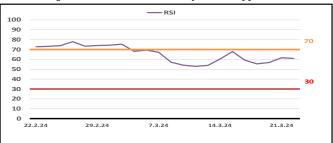


Figure 3: RSI from overbought back to normal

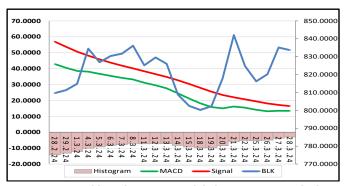


Figure 4: Signal line above MACD while histogram moves higher

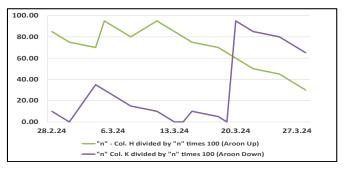


Figure 5: Aroon down crossing above Arron up

Firm's Brief Description

BlackRock, Inc. is a leading publicly traded investment management firm with \$10.0 trillion of assets under management at December 31, 2023. With approximately 19,800 employees in more than 30 countries who serve clients in over 100 countries across the globe, BlackRock provides a broad range of investment management and technology services to institutional and retail clients worldwide. Product offerings include single- and multiasset portfolios investing in equities, fixed income, alternatives, and money market instruments, offered directly and through intermediaries in various vehicles. BlackRock also offers technology services, including the investment and risk management technology platform, Aladdin, Aladdin Wealth, eFront, and Cachematrix, along with advisory services. Clients include tax-exempt institutions, such as pension plans, charities; official institutions such as central banks, supranationals and government entities; taxable institutions, financial insurance companies, institutions and intermediaries. Founded in 1988 and based in New York City, the company's long-term success relies on its ability to attract, develop and retain qualified professionals

Fundamental Approach

- Blackrock unveils first active equity ETFs in Europe
- BlackRock's tokenised find draws over US\$240 million since debut
- BlackRock-backed commodities exchange startup Abaxx raises cash.

Technical Analysis

In Figure 1, the Maingraph depicts Blackrock's stock price surpassing both the 10-day and 20-day moving averages, indicating a promising bullish trajectory. This sentiment is reinforced by the 10-day moving average intersecting above the 20-day moving average, bolstering the upward momentum.Contrarily, Figure 2 illustrates the stock price hovering near the Upper Band, suggesting a tentative bullish stance and hinting at a possible reversal if the price breaches the Upper Band. Figure 3 supplements the analysis by indicating a relatively weak uptrend, with the MACD indicator poised to intersect the signal line. Meanwhile, Figure 4 portrays the RSI index at a neutral position, implying potential for a price uptick. Lastly, Figure 5 highlights the Aroon Down indicator positioned above the Aroon Up indicator, failing to corroborate the bullish sentiment. This multifaceted analysis underscores the nuanced dynamics of Blackrock's current market behavior.

Prediction

Blackrock's stock price follows a weak bullish movement, with signs of a reversal. This conclusion is supported but the indicators.



BlackRock, Inc. (BLK) March 29 2024

(BLK) Financial Services

Analysis Research Team:

Papadopoulos Antwnhs
Sapanidis Iordanis
Spanakis Minas

DISCLAIMER

THE FINANCE CLUB OF UNIVERSITY OF MACEDONIA, THESSALONIKI, GREECE

The Finance Club of University of Macedonia - www.financeclub.gr is an independent non-profitable student organization founded by students of the University of Macedonia, Greece (UoM - www.uom.gr) that aims to build strong relations between the market and the University. Though based in the University of Macedonia, it also operates via associates in Aristotle University of Thessaloniki, Greece and other institutions. The Club's goal is to give its members the chance to view the market in a more practical approach rather than solely relying on the abstract knowledge offered by the university. In order to achieve this goal, the Club organizes various events like conferences, workshops and seminars. Moreover, its members are able to cooperate with companies by taking up real case projects to work on along with the managers of the associated companies. In addition, the Club is trying to build and expand its network among students, market professionals and professors therefore giving its members a very broad pool of potential partners and employers.

This report has been compiled by the authors mentioned above and published by them via the Finance Club UoM site and many other platforms. The club confirms that the authors are active members at the time this article is published but emphasizes the fact that opinions and views given by the authors in this article are their own views. Finance Club UoM takes no responsibility for the completeness or correctness of information provided. No investment advice is given with the text above and the reader should not take any financial position based on the information published in this article. The Club recommends extensive research by the reader before investing in any financial asset. General this report may be based on the information extracted from various sources including but not limited to various companies' and statistical agencies' websites, online portals, third-party research, annual reports etc. No representation or warranty of any kind is or may be made with respect to the accuracy or completeness of, and no representation or warranty should be inferred from, any projections or futuristic statement contained herein or any underlying assumptions. This article may include descriptions, statements, estimates and projections/futuristic statements with respect to current and anticipated performance of the underlying. Such statements, estimates and projections reflect various assumptions and best estimates made by the participants concerning anticipated results, whose assumptions and estimates may or may not prove to be accurate or correct. There are no assurances whatsoever that any statements, estimates or projections contained in this article, including without limitation any financial or business projections, accurately present in all material respects the underlying's financial and/or business position as of the respective dates specified and the results of its operations for any respective periods indicated. No copyright or trademark infringement is intended in any form.

© Copyright 2020. Finance Club UoM